

Supercored 71H

FLUX CORED ARC WELDING CONSUMABLES FOR WELDING OF Mild & 490Mpa CLASS HIGH TENSILE STEEL

2022.02

HYUNDAI WELDING CO., LTD.



Specification

AWS A5.20 E71T-1C,-9C-J

(AWS A5.20M E491T-1C,-9C-J

EN ISO 17632-A T42 4 P C1 1

JIS 23313 T49 4 T1-1 C A

AWS D1.8

Wire Dia. mm(in)				
1.2(0.045)	1.4(0.052)	1.6(1/16)		

* AWS D1.8 is available upon request

Applications

All position welding of shipbuilding, bridge, building and structural Fabrications.

Characteristics on Usage

Supercored 71H is a titania flux cored wire for all position welding with high amperage.

Its impact value is very good under high heat input, arc is smooth and slag detachability is excellent.

Note on Usage

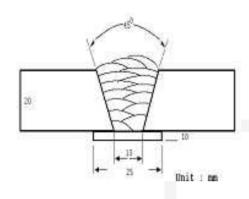
- 1. For preheating guidelines, please refer to your local standards and codes relative to your best practices.
- 2. One-side welding defect such as hot cracking may occur with welding parameter such as high welding speed.
- 3. Use 100% CO₂ gas.



Typical Mechanical Properties & Chemical Composition of All Weld Metal

Welding Conditions

Method by AWS Spec.



[Joint Preparation & Layer Details]

Welding Position : 1G(PA)

Diameter : 1.2mm (0.045in)

Shielding Gas : 100%CO₂

Flow Rate : 20 ℓ /min

Amp./ Volt. : 280A / 32V

Stick-Out : 20~25mm (0.79~0.98in)

Pre-Heat : R.T.

Interpass Temp. : $150 \pm 15^{\circ} (302 \pm 59^{\circ} F)$

Polarity : DC(+)

Mechanical Properties of all weld metal

Consumable	Tensile Test				oact Test · Ibs)
Supercored 71H	YS MPa (Ibs/in²)	TS MPa (Ibs/in²)	EL (%)	-29℃ (-20°F)	-40℃ (-40°F)
Supercorea / In	550 (80,000)	570 (83,000)	28.0	90 (66)	60 (44)
AWS A5.20 E71T-1C,-9C-J	≥ 390 (56,000)	490~670 (70,000~ 97,000)	≥ 22	≥27J at –40°C (≥20ft · lbs at −40°F)	

Chemical Analysis of all weld metal(wt%)

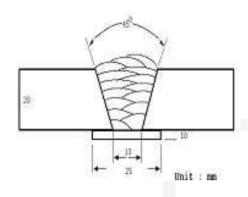
Brand Name	С	Si	Mn	Р	S
Supercored 71H	0.03	0.46	1.36	0.008	0.011
AWS A5.20 E71T-1C,-9C-J	≤ 0.12	≤ 0.9	≤ 1.75	≤ 0.03	≤ 0.03



Typical Mechanical Properties & Chemical Composition of All Weld Metal

Welding Conditions

Method by AWS Spec.



[Joint Preparation & Layer Details]

Welding Position : 1G(PA)

Diameter : 1.4mm (0.052in)

 Shielding Gas
 : 100%CO₂

 Flow Rate
 : 20 ℓ /min

 Amp./ Volt.
 : 300A / 32V

Stick-Out : 20~25mm (0.79~0.98in)

Pre-Heat : R.T.

Interpass Temp. : $150\pm15^{\circ}$ C ($302\pm59^{\circ}$ F)

Polarity : DC(+)

Mechanical Properties of all weld metal

Consumable	Tensile Test				oact Test · Ibs)
Supercored 71H	YS MPa (Ibs/in²)	TS MPa (lbs/in²)	EL (%)	-29℃ (-20°F)	-40℃ (-40°F)
Supercored 71n	560 (81,000)	580 (84,000)	27.5	85 (63)	60 (44)
AWS A5.20 E71T-1C,-9C-J	≥ 390 (56,000)	490~670 (70,000~ 97,000)	≥ 22	≥27J at -40°C (≥20ft · lbs at -40°F)	

Chemical Analysis of all weld metal(wt%)

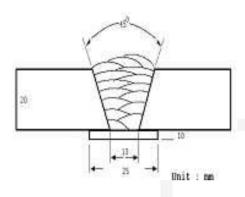
Brand Name	С	Si	Mn	Р	S
Supercored 71H	0.04	0.45	1.35	0.009	0.012
AWS A5.20 E71T-1C,-9C-J	≤ 0.12	≤ 0.9	≤ 1.75	≤ 0.03	≤ 0.03



Typical Mechanical Properties & Chemical Composition of All Weld Metal

Welding Conditions

Method by AWS Spec.



[Joint Preparation & Layer Details]

Welding Position : 1G(PA)

Diameter : 1.6mm (1/16in)

Shielding Gas : $100\%CO_2$ Flow Rate : $20 \ell /min$

Amp./ Volt. : 320~330A / 29~30V

Stick-Out : 20~25mm (0.79~0.98in)

Pre-Heat : R.T.

Interpass Temp. : $150\pm15^{\circ}$ C ($302\pm59^{\circ}$ F)

Polarity : DC(+)

Mechanical Properties of all weld metal

Consumable	Tensile Test				oact Test · Ibs)
Supercored 71H	YS MPa (Ibs/in²)	TS MPa (Ibs/in²)	EL (%)	-29℃ (-20°F)	-40℃ (-40°F)
Supercored 71n	550 (80,000)	570 (83,000)	27.5	85 (63)	55 (41)
AWS A5.20 E71T-1C,-9C-J	≥ 390 (56,000)	490~670 (70,000~ 97,000)	≥ 22		nt –40℃ s at −40°F)

Chemical Analysis of all weld metal(wt%)

Brand Name	С	Si	Mn	Р	S
Supercored 71H	0.04	0.45	1.34	0.009	0.011
AWS A5.20 E71T-1C,-9C-J	≤ 0.12	≤ 0.9	≤ 1.75	≤ 0.03	≤ 0.03



Welding Efficiency

Deposition Rate & Efficiency

Consumable		ding itions	Wire Feed Speed	Deposition Efficiency	Deposition Rate
(size)	(size) Amp.(A) Volt.(V) m/min (in/min)		%	kg/hr(lb/hr)	
Supercored 71H	200	26	10.2 (400)	84~87	3.4 (7.5)
1.2mm	250	28	11.5 (450)	85~88	4.5 (9.9)
(0.045in)	300	33	15.3 (600)	86~88	5.2 (11.4)
Supercored 71H	250	28	7.6 (300)	85~87	3.9 (8.6)
1.4mm	300	32	10.2 (400)	85~88	4.8 (10.6)
(0.052in)	330	36	12.8 (500)	86~89	5.8 (12.8)
	280	31	6.4 (250)	85~88	4.2 (9.2)
Supercored 71H	330	33	7.6 (300)	86~88	4.8 (10.6)
1.6mm (1/16in)	350	34	8.1 (320)	87~89	5.3 (11.7)
	400	38	9.2 (360)	87~90 5.7 (12	
Remark			Deposition efficiency =(Deposited metal weight/ Wire weight used)×100	Deposition rate =(Deposited metal weight/ Welding time,min.)×60	

* Shielding Gas: 100%CO₂



Diffusible Hydrogen Content

Welding Conditions

Amps(A) / Volts(V) Diameter 1.4mm(0.052in) 240A / 27V

Shielding Gas 100%CO₂ 20~25mm Stick-Out(mm) $(0.79 \sim 0.98 in)$

Flow Rate 20 ℓ /min

30 cm/min **Welding Position** 1G (PA) Welding Speed (12 in/min)

> **Current Type & Polarity** DC(+)

Hydrogen Analysis Using Gas Chromatograph Method

Hydrogen Evolution Time 72 hrs

Evolution Temp. 45 °C (113°F) **Barometric Pressure** 780 mm-Hg

❖ Result(mℓ/100g Weld Metal)

X1	X2	X3	X4
3.5	3.4	3.5	3.3

Average Hydrogen Content 3.4 ml / 100g Weld Metal



Proper Welding Condition

Proper Current Range

	Shielding	ielding Welding Gas Position	Wolding				
Consumables	Gas		1.2mm (0.045in)	1.4mm (0.052in)	1.6mm (1/16in)		
	Supercored 100%CO2	F & HF	120~300Amp	150~340Amp	180~360Amp		
		V-Up & OH	120~260Amp	140~270Amp	160~280mp		
	V-Down	200~300Amp	220~320Amp	250~300Amp			



Approvals

Shipping Approvals

Welding	Register of shipping & Size					
Position	KR	ABS	LR	BV	DNV	NK
AII V-Down	4YSMG(C) H10 1.2~1.4mm (0.045~ 0.052in) 3YSMG(C) H10 1.6mm (1/16in)	4YSAH10 1.2~1.4mm (0.045~ 0.052in) 3SAH10 1.6mm (1/16in)	4YSH10 1.2~1.4mm (0.045~ 0.052in)	SA4YM HH 1.2~1.4mm (0.045~ 0.052in) SA3YM HH 1.6mm (1/16in)	IVYSM(H5) 1.2~1.4mm (0.045~ 0.052in) IIIYMS(H5) 1.6mm (1/16in)	KSW54G(C) H10 1.2~1.4mm (0.045~ 0.052in) KSW53G(C) H10 1.6mm (1/16in)

* F No & A No

F No	A No
6	1